# DESIGNSAFE-A NATURAL HAZARDS **ENGINEERING COMMUNITY**

The Next Generation CI for the **Natural Hazards Community** 







## **Natural Hazard Engineering Research** Infrastructure (NHERI)

- National, shared-use research infrastructure to enable transformative research
  - Network Coordinating Office (NCO)
  - Cyberinfrastructure (CI)
  - Seven experimental facilities (EF)
  - Post-disaster, rapid response research facility (RAPID)
  - Computational Modeling and Simulation Center (SimCenter)
- Replaces similar program for earthquake engineering (NEES) but expanded to include windstorms and associated hazards







## DesignSafe-ci Vision

- Provide a CI that becomes an integral and dynamic part of research discovery
- Cloud-based tools that support the analysis, visualization, and integration of diverse data types
  - Key to unlocking the power of "big data"
- Support end-to-end research workflows and the full data lifecycle
- Enhance, amplify, and link the capabilities of the other NHERI components

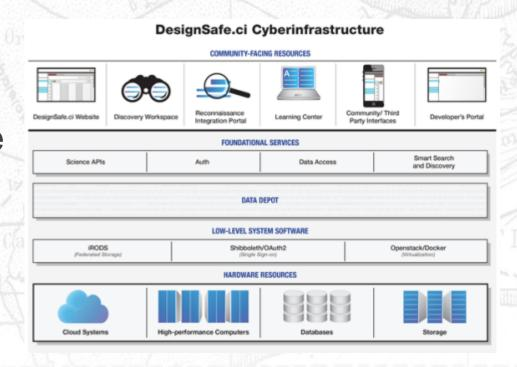






## DesignSafe-ci Components

- Web Portal
- Data Depot
- Discovery Workspace
- Reconnaissance Integration Portal
  - Developer's Portal
  - Learning Center









# DesignSafe-ci **Web Portal**



About

Help

Contact

log in

RESEARCH WORKBENCH

**EXPERIMENTAL FACILITES** 

NHERI COMMUNITY

LEARNING CENTER

### RESEARCH WORKBENCH

Lorem ipsum dolor sit amet, consectetur adipisicing elit, sed do eiusmod tempor incididunt ut labore et dolore magna aliqua. Ut enim ad minim veniam, quis nostrud exercitation ullamoo laboris nisi ut aliquip ex ea commodo consequat. Duis aute irure dolor in reprehenderit in voluptate velit esse eillum dolore eu fugiat nulla pariatur. Excepteur sint occaecat cupidatat non

#### SERVICE NOTICES

This is the title of the post

01-10-15 15:30

Lorem ipsum dolor sit amet, consectetur adipisicing elit, sed do eiusmod tempor

#### This is the title of the post

01-10-15 15:30

Lorem ipsum dolor sit amet, consectetur adipisicing elit, sed do eiusmod tempor

#### This is the title of the post

01-10-15 15:30

Lorem ipsum dolor sit amet, consectetur adipisicing elit, sed do eiusmod tempor



#### **Data Depot**

Lorem ipsum dolor sit amet, consectetur adipisicing elit, sed do eiusmod tempor incididunt ut labore et dolore magna



#### Discovery Workspace

Lorem ipsum dolor sit amet, consectetur adipisicing clit, sed do eiusmod tempor incididunt ut labore et dolore magna



#### Reconnaissance Integration Portal

Lorem ipsum dolor sit amet, consectetur adipisicing elit, sed do eiusmod tempor incididunt ut labore et dolore magna



#### **Developers Portal**

Lorem ipsum dolor sit amet, consectetur adipisicing elit, sed do eiusmod tempor incididunt ut labore et dolore magna









### **NHERI** COMMUNITY

Find here the latest news and highlights on important natural hazards research discoveries and NHERI program announcements including upcoming meetings. Resources and collaboration tools for the NHERI community will also be provided here.

#### **News & Features**

NSF invests \$40 million in research infrastructure for earthquake, wind and water hazards

09-24-15

Experimental facilities and cyberinfrastructure will offer opportunities for natural hazards research to bolster community resilience.

#### \$13.7 Million NSF Grant Creates Natural Hazards Engineering Center at UT Austin

07-21-15

A new cyberinfrastructure effort funded by a \$13.7M grant from the NSF will help engineers build safer structures that can better withstand natural hazards.





#### Cyberinfrastructure Description

A comprehensive environment for experimental, theoretical, and computational engineering and science.



#### Web Conferencing Service

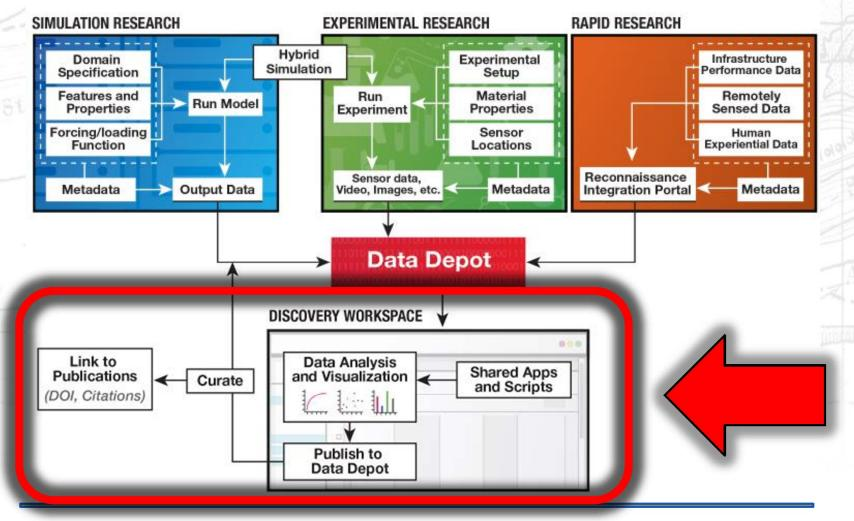
DesignSafe provides Web Conferencing Services to facilitate your natural hazards engineering collaborations.







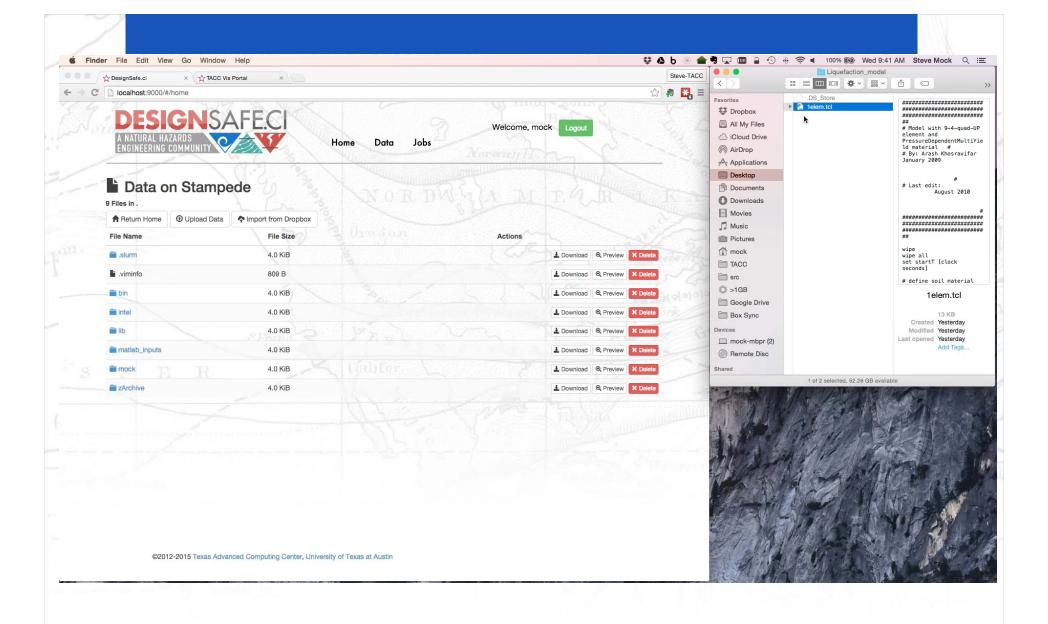
## DesignSafe: Enabling Research

















# DesignSafe-ci.org Leadership



**Director** Ellen Rathje Univ. of Texas



**Simulation** Clint Dawson Univ. of Texas



Data Jean-Paul Pinelli Florida Inst. Tech.



**ECO** Jamie Padgett Rice Univ.



CI Dan Stanzione Univ. of Texas TACC











## **User Requirements**

- **Definition:** user requirements describe what the user expects the software to be able to do
- Identify user requirements
  - Use cases: what do users want to do?
  - Requirements Gathering Workshop
  - Informal discussions
- Prioritize user requirements
- Software developers use the requirements to design the software







# **User Requirements**

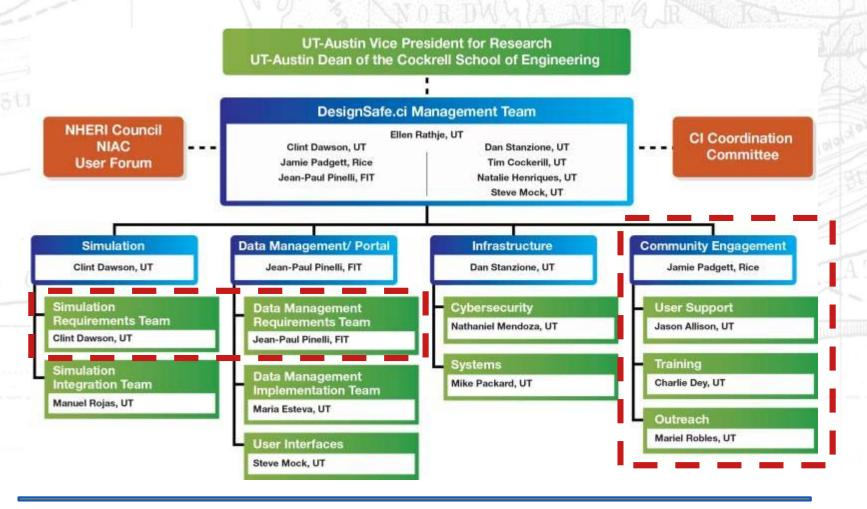
Req	User Requirement	DesignSafe.ci Component	Brief Description
1	Facilitate upload by simplifying the data model and the information provided	Data Depot	Flexible data model with enhanced data upload, metadata, etc. for diverse data types
2	Online software and tools for generating data products from raw data	Discovery Workspace	Cloud environment to invoke analytics, visualization, and collaboration tools.
3	More online simulation codes, both open source and commercial codes	Discovery Workspace	Cloud environment to invoke simulation tools.
4	Ability to use and access the data repository via remote software or services (expert user)	Developer's Portal	Information on DesignSafe.ci extensions/APIs, to allow construction of new interfaces and addition of new tools.







# DesignSafe-ci Organization









## Simulation and Analytics

- Vision: Provide access to open source and commercial software within Discovery Workspace and provide a venue to share simulation/analysis results
- Simulation Requirements Team
  - Represents the broad natural hazards community
  - Interact with the larger community to identify user requirements
  - Prioritize user requirements

### Simulation Requirements Team

Clint Dawson, Lead (UT) - Water

Pedro Arduino (U. Wash) - EQ

Ahsan Kareem (Notre Dame) - Wind

Laura Lowes (U. Wash) - EQ

Jamie Padgett (Rice) - EQ, Water







## Simulation and Analytics

- Identify initial simulation codes/tools to be deployed
- Access to commercial codes: "Bring Your Own License" (BYOL) approach
- Discovery Workspace will provide mechanism for users to share simulation codes/tools
- Application programming interfaces (APIs) will be available through the Developer's Portal to develop additional interfaces
  - DesignSafe-ci Extended Collaborative Support Services (ECSS) can assist users







## Data

- Vision: Allow users to easily store, share, document, and publish the data associated with their research, supporting the full data lifecycle
  - Data Requirements Team
    - Represents the broad natural hazards community
- Interact with the larger community to identify user requirements
  - Prioritize user requirements

### **Data Management** Requirements Team

Jean-Paul Pinelli, Lead (FIT) - Wind Scott Brandenberg (UCLA) - EQ Frederick Haan (Rose Hulman) - Wind Gilberto Mosqueda (UCSD) - EQ

Lorraine Haricombe (UT) - Library Science

 NSF new Proposal Guide (Jan 2016) will require public access of data created as part of NSF projects







## **Data Management Philosophy**

- Progressive curation, integrated with the research lifecycle
- Focus on achieving community's research goals
- Modular data model that <u>supports</u> how researchers organize their data
- Drag and drop upload and cloud import will encourage users to use the Data Depot throughout the data/research lifecycle
  - Should not be a burden to researchers
  - Work with NHERI awardees to gather data model/metadata requirements







## Flexible Data Model

- Represent the structure of research and its functions
- Different metadata for different research functions and domain specific datasets
- With flexibility comes responsibility
  - EF defines standards for their site (data model, organization, metadata requirements) and helps users use the standards appropriately
  - Trust researchers to use the data model and provide the metadata required to document their experiments




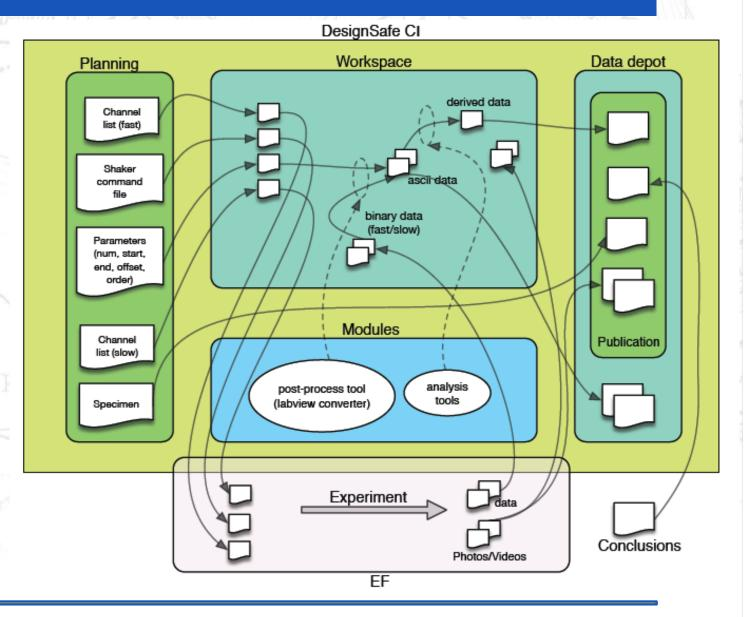






# **Data** Workflow: **Dilbert Diagram**













# Step-by-step Workflow: Example



user designs the experiment

Channel list (fast)

Channel list (slow)

Shaker command file

Parameters (num, start, end, offset, order)

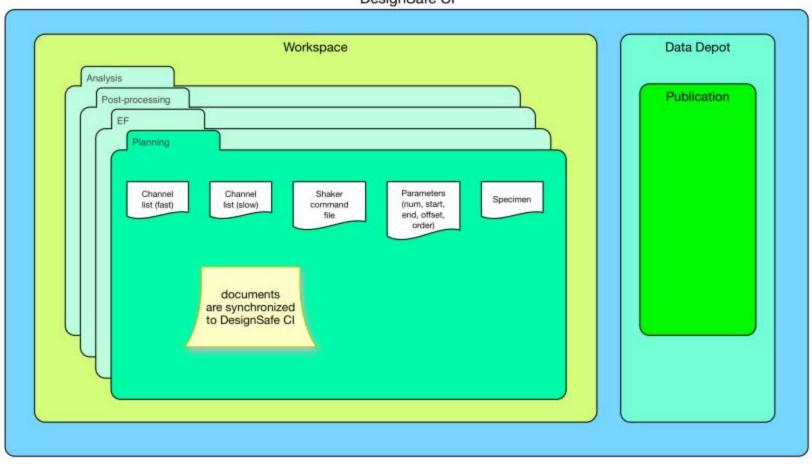
Specimen





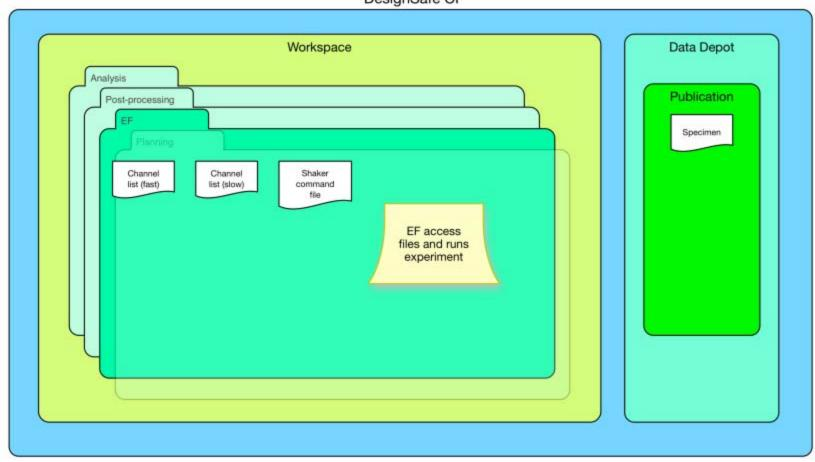






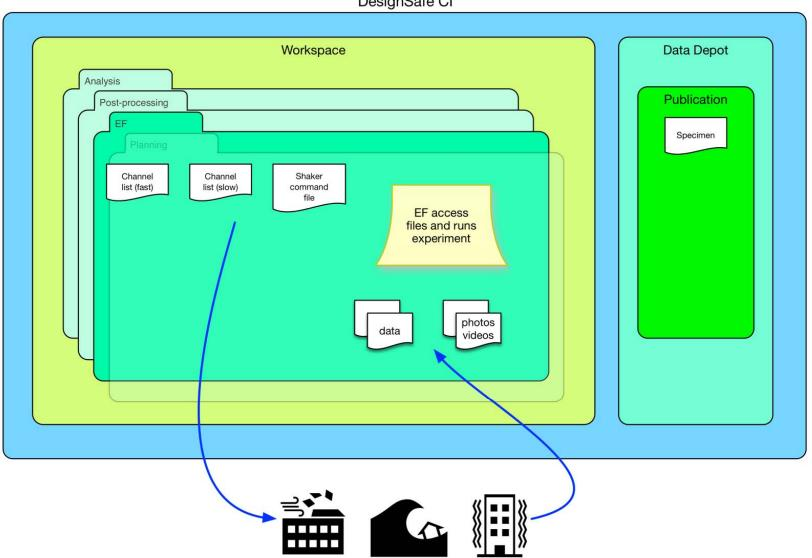
### DesignSafe CI Workspace **Data Depot** Analysis Publication Post-processing EF Planning Channel Channel Shaker Parameters Specimen list (fast) list (slow) command (num, start, end, offset, order) user selects assets and "copy" them to other stages

O LUCOLIV APORTHER DE VISAS SENSE SUPERIOR

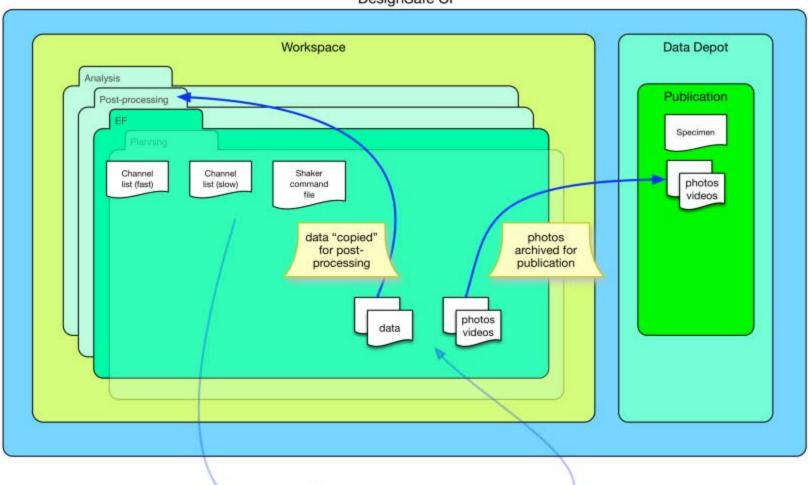


DesignSafe CI

O DERCOCAL APPRICATE A COMPANY



O DERCOCAL APPRICATE A COMPANY

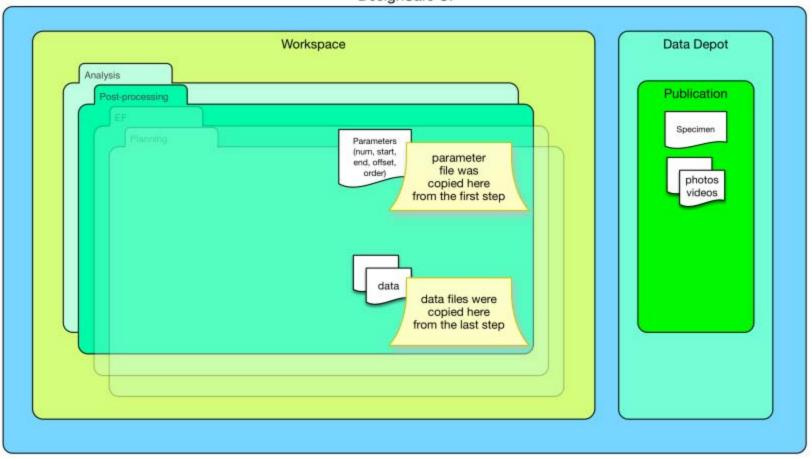






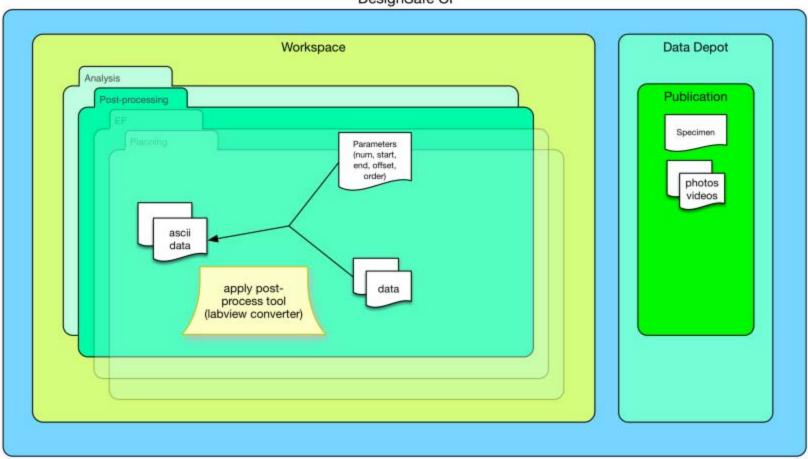


DesignSafe CI



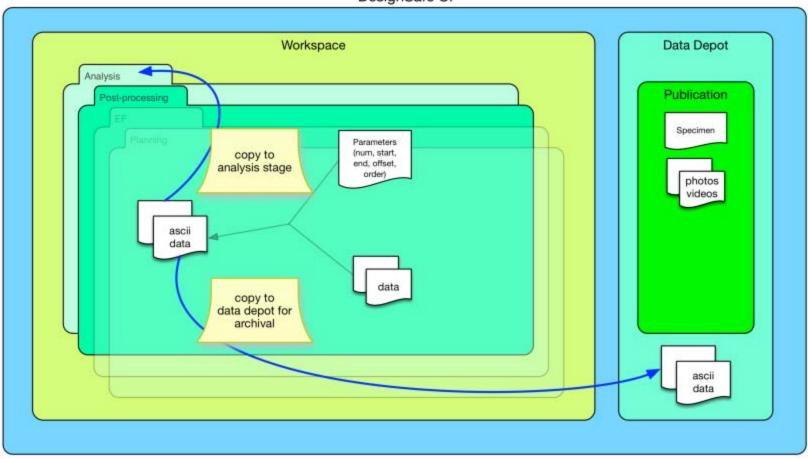
DesignSafe CI

O DERCO IV APPRICITATE DE VISIO PARA

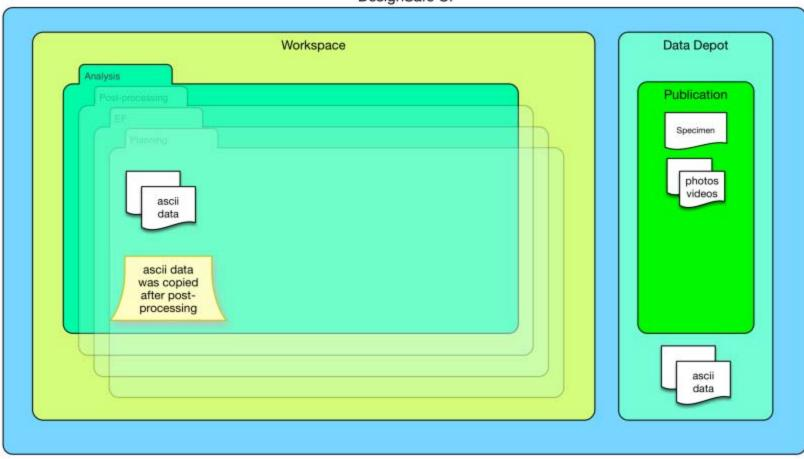


DesignSafe CI

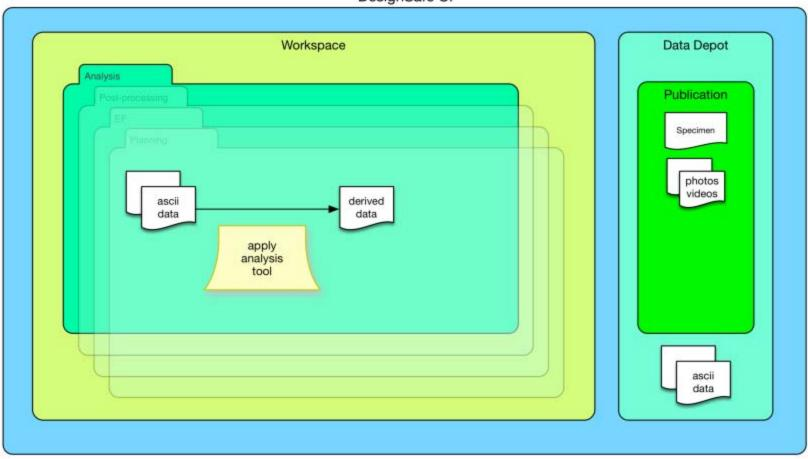
O DECOUNTED IN ACCUSE OF THE



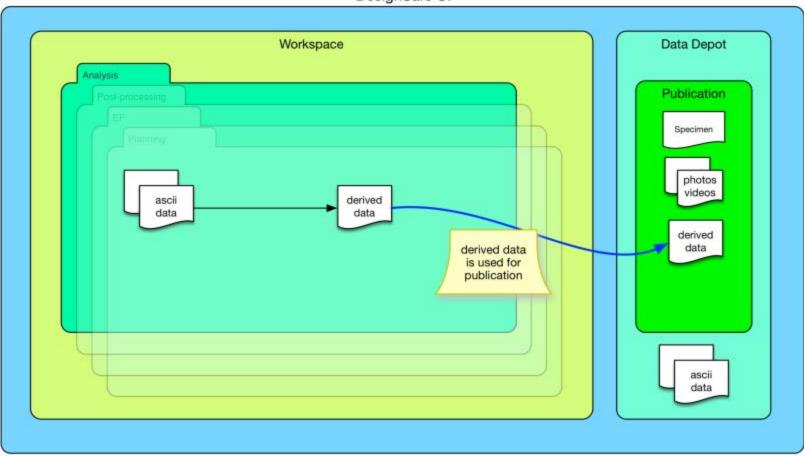
O BUCOUN APORTHULUS NO VIEW STONE



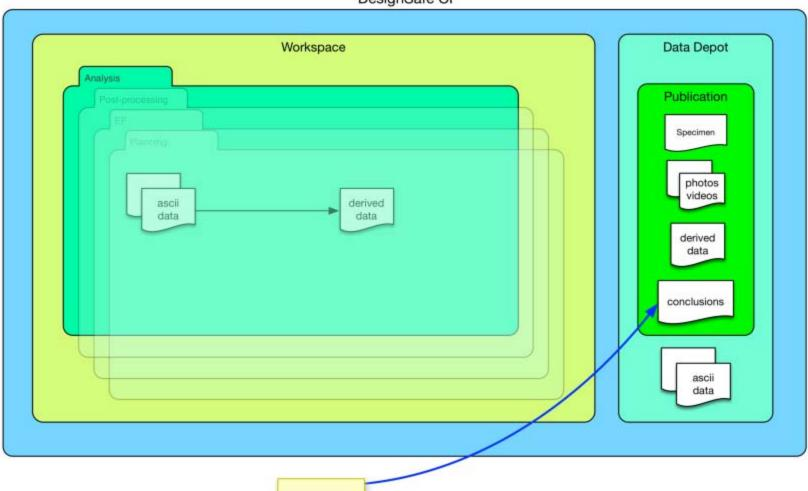
DesignSafe CI



O DECONVERTORICHE DE VISIONE



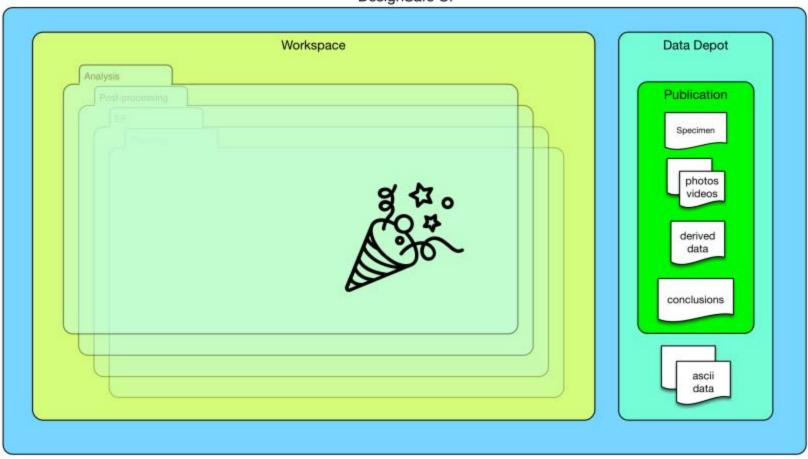
O DECONVERTORICHE DE VISIONE



final paper is added to publication

DesignSafe CI


O LUCOCAV APPRIORITA DE ASSOCIACIONES



## Public View of Data: Flexible

### **Estaillades Carbonate**

Publications



#### Description

The effect of pore-scale heterogeneity on non-Darcy flow behaviour is investigated by means of direct flow simulations on 3-D images of Estaillades carbonate. The critical Reynolds number indicating the cessation of the creeping Darcy flow regime in Estaillades carbonate is two orders of magnitude smaller than in Bentheimer sandstone, and is three orders of magnitude smaller than in the beadpack. It is inferred from the examination of flow field features that the emergence of steady eddies in pore space of Estaillades at elevated fluid velocities accounts for the early transition away from the Darcy flow regime.

Further details can be found in Muljadi et al., Advances in Water Resources (2015), URL:http://dx.doi.org/10.1016/j.advwatres.2015.05.019

#### Author

Bagus Putra Muljadi (Imperial College London)

#### Created

Sept. 28, 2015

#### License

ODC-BY 1.0

#### Cite this project

http://dx.doi.org/10.17612/P73W2C

#### **Datasets**



### Digital Rocks Portal

https://pep-dev.tacc.utexas.edu









# DesignSafe for Data Publishing

- Researchers may not want to/be able to develop their own interface to share their data
- Easy-to-use data management interface will encourage broad use of DesignSafe across natural hazards engineering to share data
- Ability to aggregate data from different sources
- Creators of data linked with their data
- Digital Object Identifiers (DOI) assigned to data with authors, title, citation language, etc.







## Datasets Interoperable with DesignSafe

- Creators/collectors of data want to maintain ownership of data
- Data easily discoverable from existing data repository through DesignSafe search or developed "App"
- Examples
  - Use App within DesignSafe to search PEER ground motion database to identify input motions for analysis
  - Search for data from centrifuge or shaking table facilities located across the globe
  - Collecting use cases for "killer apps" from community







## Data Re-use




- Sharing well-documented and valuable data sets for re-use by others must be recognized by academic community as scholarly work
- Data needs a permanent, digital location (DOI) similar to journal article, not just a URL
- List curated data sets on your CV
  - Promote available data via Data Papers (e.g., EERI Earthquake Spectra) or Data Journals
  - Users of data must cite it using DOI, citation language







## Tracking Data Re-use



- Papers that cite data using DOI, citation language
  - Make our data DOIs discoverable by Google Scholar
  - Thomson and Reuters Data Citation Index tracks data DOIs, but it is a service separate from Web of Science
- Tracking Re-Use within DesignSafe
  - Data processing/analysis in the cloud will allow us to directly track re-use within the CI
- Citations to the DesignSafe "marker" paper
  - Description of DesignSafe CI published in journal paper
  - To track meaningful use of the CI, researchers will be asked to cite this "marker" paper







## Important Schedule Milestones

- September 30, 2015: NEEShub transitioned to UT/TACC
- September 30, 2015: Initial DesignSafe website released (www.designsafe-ci.org)
- Fall/Winter 2015: Visit with each Experimental Facility
- January 2016: Community User Requirements Workshop (Austin, TX)
  - October 2015: Community User Requirements Webinars
- Spring 2016: DesignSafe-ci Release 1 including Discovery Workspace and Data Depot







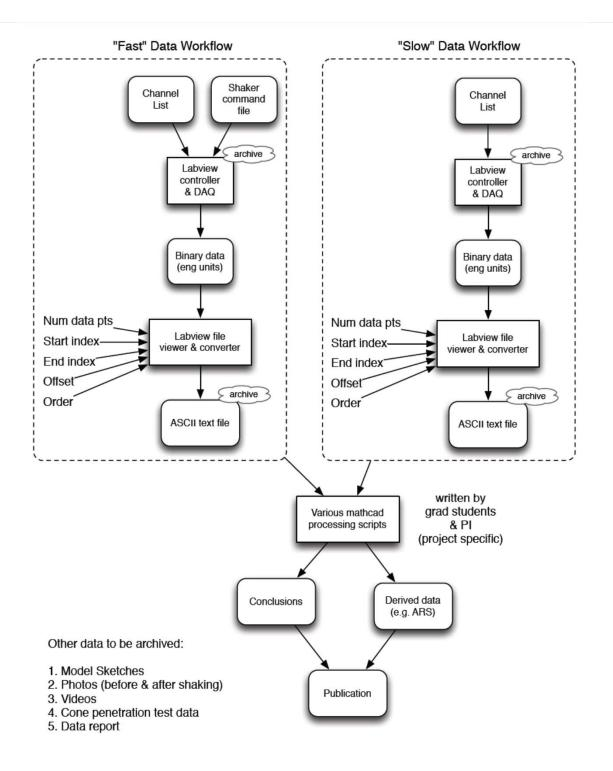
# **User Requirements Workshop:** What do you do now?

- Learn about your research workflows and how DesignSafe can improve/enhance them
  - Document your research workflow to share at workshop (narrative and sketch)
  - What tools/codes do you use?
  - Describe data types, file sizes, etc.
  - Explain data organization, considering the need to share the data









1) I generate a set of bridge parameters.

Software - matlab

input - range of parameter values (matlab script file - .m)

process - Latin hypercube sampling

output - text file containing parameter combinations (ascii)

2) Generate bridge models to perform eigen analysis for determining parameters for contact elements

Software - opensees

input - text file with bridge parameters

process - for each parameter combination (bridge) in the text file, 1000 tcl files are generated with variation contact penalty parameters

output - tcl files containing bridge models

3) Eigen value analysis

software - opensees

input - tcl files generated in previous step

process - eigen analysis

output - text files (ascii) with eigen values and deck displacement

4) Select contact parameters

software - opensees

input - results from eigen analysis (text files)

process - read all the eigen values and deck displacement for all contact parameters and select appropriate contact parameters; repeat for each bridge (parameter combination obtained in step 1)

output - a modified text file (ascii), similar to the one in step one, with additional information on contact parameters

5) Generate tcl files and simulate hurricane response

software - opensees

input - text file from step 4

process - for each parameter combination, a tol script is generated and response of the bridge is simulated

output - for each parameter combination, tol files for bridge models and text files for bridge component response

Post processing

software - matlab

input - text files containing component responses for each bridge

process - for each bridge, read component responses from text files

output - matlab data file (.mat) containing response of each bridge for each component

7) Fragility and risk analysis

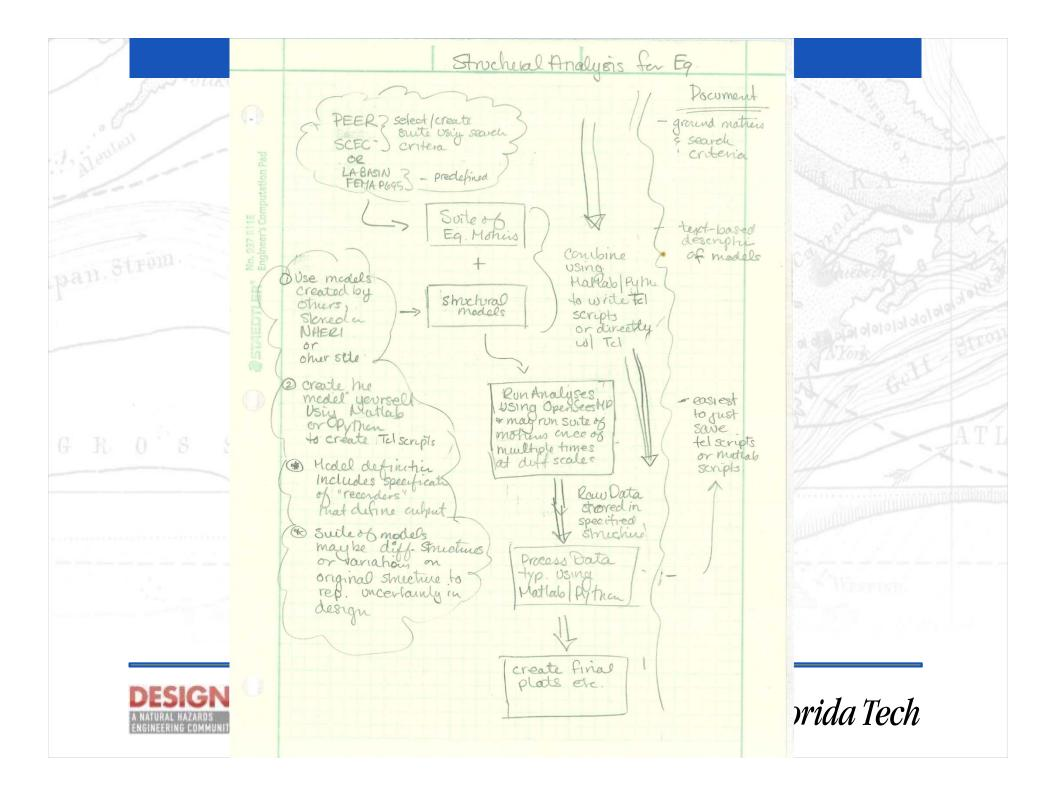
software - matlab

input - matlab files (.mat) containing component response

process - logistic regression and integration for risk

output - matlab data files (.mat) to save fragilities and risk data, and matlab figures (.fig) and corresponding image files

Please let me know if you need anything else.



# **User Requirements Workshop:** What do you want to do in the future?

- What do you want the CI to enable for your work?
  - Search
  - How do you want to present and organize your data?
  - Integrated visualization
  - Publication support
  - New interfaces







## **Action Items**

- Send us your documented workflows
- Suggested break out session topics
- Please send information to Natalie Henriques
  - natalie@tacc.utexas.edu





